
Binge Eater Craftdrawer Craft Patterns: A Comprehensive Guide to Help You Create Unique and Memorable Artwork

In the realm of papercraft, Binge Eater Craftdrawer Craft Patterns stand out as exceptional and versatile templates that empower crafters of all skill levels to create exquisite and memorable artwork. These meticulously designed patterns ignite creativity and provide a solid foundation for crafting unique and captivating pieces. This comprehensive guide delves into the world of Binge Eater Craftdrawer Craft Patterns, exploring their intricate details, inspiring project ideas, and the techniques that will help you unleash your artistic potential.



Binge Eater by Craftdrawer Craft Patterns

 $\uparrow \uparrow \uparrow \uparrow \uparrow \uparrow \uparrow 5$ out of 5 Language : English File size : 1777 KB Text-to-Speech : Enabled Enhanced typesetting: Enabled Word Wise : Enabled Print length : 5 pages Lending : Enabled Screen Reader : Supported



Understanding the Craftdrawer Universe

Binge Eater Craftdrawer is the brainchild of acclaimed paper artist and author, Ayumi Takahashi. With a passion for sharing the joy of papercraft, Ayumi has created a vast collection of patterns that cater to a wide range of

interests and skill levels. Her unique approach blends traditional Japanese papercraft techniques with contemporary design sensibilities, resulting in patterns that are both sophisticated and accessible.

Exploring the Patterns

Binge Eater Craftdrawer Craft Patterns encompass a diverse range of subjects, from delicate florals and charming animals to whimsical characters and intricate geometric designs. Each pattern features meticulously drawn lines, precise measurements, and clear instructions, ensuring that even beginners can successfully navigate the crafting process. The patterns are categorized into different levels of difficulty, making it easy to find patterns that match your skill level.

1. Beginner Patterns

Beginner patterns are perfect for those new to papercraft or those looking for quick and easy projects. These patterns focus on basic shapes and simple techniques, allowing you to build confidence and develop your skills. From adorable animal masks to charming origami creations, beginner patterns offer a gentle to the world of papercraft.

2. Intermediate Patterns

Intermediate patterns are designed for crafters with some experience who are ready to take on more complex projects. These patterns introduce new techniques, such as layering, scoring, and folding, and require a higher level of precision. Intermediate patterns are perfect for creating intricate decorations, elegant gift boxes, and unique home décor items.

3. Advanced Patterns

Advanced patterns cater to seasoned crafters and paper art enthusiasts. These patterns challenge your skills and push the boundaries of papercraft. Expect to encounter intricate designs, complex folding techniques, and the use of multiple layers. Advanced patterns are ideal for crafting showstopping centerpieces, elaborate sculptures, and personalized artwork.

Project Inspiration

The possibilities with Binge Eater Craftdrawer Craft Patterns are endless. Here are a few inspiring project ideas to get your creative juices flowing:

- Create a stunning paper flower bouquet to brighten your home or as a thoughtful gift.
- Craft a whimsical animal mask for a fun and interactive play experience.
- Design an elegant gift box adorned with intricate patterns for a special occasion.
- Make custom wall art by framing your completed papercraft creations.
- Collaborate with friends or family to create a larger-than-life paper sculpture.


Tips for Success

To ensure successful and satisfying crafting experiences with Binge Eater Craftdrawer Craft Patterns, follow these tips:

- Choose the right paper: The type of paper you use can significantly impact the final result. Experiment with different weights and textures to find the best match for your project.
- Be precise: Pay attention to the measurements and instructions provided in the patterns. Precision is key to achieving clean lines and a polished look.
- Use sharp tools: Sharp scissors and a good scoring tool will make cutting and folding easier and more accurate.
- Take your time: Don't rush the process. Allow ample time to complete your project carefully and avoid mistakes.
- Don't be afraid to experiment: Once you become comfortable with the basics, feel free to personalize your projects by adding your own creative flair.

Binge Eater Craftdrawer Craft Patterns are an invaluable resource for papercraft enthusiasts of all levels. With their exquisite designs, clear instructions, and endless project possibilities, these patterns empower you to create unique and memorable artwork that will bring joy to your life and inspire those around you. Embrace the world of Binge Eater Craftdrawer Craft Patterns and embark on a fulfilling journey of creativity and self-expression.

Remember to share your creations with the community and inspire others with your imagination.



Binge Eater by Craftdrawer Craft Patterns

: Enabled


 $\bigstar \bigstar \bigstar \bigstar \bigstar 5$ out of 5

Lending

Language : English File size : 1777 KB Text-to-Speech : Enabled Enhanced typesetting: Enabled Word Wise : Enabled Print length : 5 pages


Screen Reader : Supported





The Comprehensive Step-by-Step Guide to **Jewelry Making: Unleash Your Creativity**

Jewelry making is a rewarding and creative hobby that allows you to express your personal style and create unique pieces. Whether...



Unveiling the Rich Theatrical Tapestry of Russia: A Journey Through Its Past

Origins and Early Development The genesis of Russian theater can be traced back to the 10th century, with the emergence of "skomorokhs,"...