
How to Build a Resume That's Original and Creative



How to Build a Resume Originally and Creatively: Practical guide, by a TEDx Speaker, to write a simple and differentiating CV that lands you job interviews!

by Filipe Amorim

★ ★ ★ ★ 4.5 out of 5 Language : English File size : 737 KB : Enabled Text-to-Speech Screen Reader : Supported Enhanced typesetting: Enabled Word Wise : Enabled Print length : 14 pages : Enabled Lending



In today's competitive job market, it's more important than ever to stand out from the crowd. One way to do this is by creating an original and creative resume that showcases your unique skills and personality. But how do you go about ng that?

Here are a few tips to get you started:

1. Use a creative design

One of the best ways to make your resume stand out is to use a creative design. This doesn't mean you have to go overboard and create a resume

that's visually overwhelming. But it does mean you should put some thought into the way your resume looks and feels.

Here are a few things to consider when choosing a design for your resume:

- Layout: The layout of your resume should be easy to read and navigate. Use white space effectively and avoid cluttering your resume with too much text or graphics.
- Font: The font you choose for your resume should be professional and easy to read. Avoid using fonts that are too small or too ornate.
- Color: Use color sparingly on your resume. Too much color can be distracting and make your resume look unprofessional.

2. Highlight your skills and experience

Of course, the most important part of your resume is the content. Make sure to highlight your skills and experience in a way that makes you stand out from other candidates.

Here are a few tips for highlighting your skills and experience:

- Use specific examples: When describing your skills and experience, use specific examples to illustrate your accomplishments. This will help employers to see what you're capable of.
- Quantify your results: Whenever possible, quantify your results to show employers the impact of your work.
- Use keywords: Make sure to use keywords throughout your resume that are relevant to the jobs you're applying for. This will help your resume get noticed by potential employers.

3. Tailor your resume to each job

One of the biggest mistakes you can make is to send out the same resume for every job you apply for. Instead, take the time to tailor your resume to each specific job you're applying for.

Here are a few things to consider when tailoring your resume:

- Read the job description carefully: Before you start writing your resume, take the time to read the job description carefully. This will help you to identify the skills and experience that the employer is looking for.
- Highlight your relevant skills and experience: In your resume, make sure to highlight the skills and experience that are most relevant to the job you're applying for.
- Use keywords: Make sure to use keywords throughout your resume that are relevant to the job you're applying for. This will help your resume get noticed by potential employers.

4. Get feedback from others

Once you've written a draft of your resume, it's a good idea to get feedback from others. Ask friends, family members, or career counselors to review your resume and give you feedback. This can help you to identify areas where you can improve your resume.

5. Proofread your resume carefully

Before you submit your resume to potential employers, make sure to proofread it carefully for any errors. This includes checking for typos, grammatical errors, and formatting errors.

Creating an original and creative resume can help you to stand out from the crowd and land the job you want. By following these tips, you can create a resume that is both visually appealing and informative.




How to Build a Resume Originally and Creatively: Practical guide, by a TEDx Speaker, to write a simple and differentiating CV that lands you job interviews!

by Filipe Amorim


★ ★ ★ ★ 4.5 out of 5 Language : English File size : 737 KB Text-to-Speech : Enabled Screen Reader : Supported Enhanced typesetting: Enabled Word Wise : Enabled Print length : 14 pages Lending : Enabled





The Comprehensive Step-by-Step Guide to Jewelry Making: Unleash Your Creativity

Jewelry making is a rewarding and creative hobby that allows you to express your personal style and create unique pieces. Whether...



Unveiling the Rich Theatrical Tapestry of Russia: A Journey Through Its Past

Origins and Early Development The genesis of Russian theater can be traced back to the 10th century, with the emergence of "skomorokhs,"...