The Ultimate Beginner's Guide to Polymer Clay Crafts with Basic Techniques: Step by Step

Polymer clay, a versatile and easy-to-work-with material, is a haven for crafters of all levels. Its endless possibilities and vibrant colors make it a perfect medium for expressing creativity and crafting unique, handmade pieces. Whether you're an absolute beginner or an enthusiastic crafter eager to expand your skill set, this comprehensive guide will equip you with the essential techniques and inspire you with captivating projects.



POLYMER CLAY CRAFTS: Beginners Guide to Polymer Clay Crafts with Basic Techniques & Several Step by Step Projects

★★★★★ 5 out of 5

Language : English

File size : 48588 KB

Text-to-Speech : Enabled

Screen Reader : Supported

Enhanced typesetting: Enabled

Print length : 153 pages

Lending : Enabled



Chapter 1: Understanding Polymer Clay

Delve into the fascinating realm of polymer clay, exploring its unique properties, benefits, and types. Learn how to choose the right clay for your

specific projects and discover its versatile nature that allows you to shape, mold, and create a myriad of objects.

- Characteristics and Benefits of Polymer Clay
- Types of Polymer Clay: Sculpey, Fimo, Kato Polyclay
- Choosing the Right Clay for Your Projects

Chapter 2: Essential Techniques for Polymer Clay

Master the fundamental techniques of polymer clay crafting, from conditioning and shaping to baking and finishing. With clear, step-by-step instructions and illustrative images, you'll gain confidence in handling this versatile material and creating beautiful pieces.

- Conditioning Polymer Clay for Optimal Workability
- Essential Shaping Techniques: Rolling, Cutting, Molding
- Baking Polymer Clay for Durability and Strength
- Finishing Touches: Sanding, Glazing, and Sealing

Chapter 3: Simple Polymer Clay Projects for Beginners

Embark on your polymer clay journey with ease by tackling these simple yet rewarding projects designed specifically for beginners. From charming earrings and colorful beads to whimsical figurines, each project provides a step-by-step guide, ensuring your success and fostering your creativity.

- Polymer Clay Earrings: A Beginner-Friendly
- Colorful Polymer Clay Beads: A Touch of Personal Style

Whimsical Polymer Clay Figurines: Bring Your Creations to Life

Chapter 4: Intermediate Polymer Clay Techniques

Expand your polymer clay repertoire with intermediate techniques that unlock new possibilities for your creations. Learn about advanced molding, texturing, and color mixing, empowering you to craft more sophisticated and intricate pieces that showcase your artistic flair.

- Molding Polymer Clay: Complex Shapes Made Simple
- Texturing Polymer Clay: Adding Depth and Dimension
- Color Mixing in Polymer Clay: Creating Custom Colors and Effects

Chapter 5: Inspiring Polymer Clay Projects for Intermediates

Put your intermediate skills to the test with these captivating projects that challenge your creativity and showcase the versatility of polymer clay. From elegant jewelry and home décor items to intricate sculptures, these projects offer ample opportunities to refine your techniques and create impressive pieces.

- Polymer Clay Jewelry: Statement Pieces with Style
- Home Décor with Polymer Clay: Functional Art for Your Space
- Polymer Clay Sculptures: Unleashing Your Inner Sculptor

Chapter 6: Advanced Polymer Clay Techniques

As your skills blossom, delve into advanced polymer clay techniques that push the boundaries of your creativity. Discover the art of caning, millefiori,

and liquid polymer clay, unlocking endless opportunities for intricate patterns, stunning effects, and unique artistic expressions.


- Polymer Clay Caning: Creating Beautiful Patterns
- Millefiori Techniques: Intricate Designs with Polymer Clay
- Liquid Polymer Clay: Endless Possibilities for Unique Creations

Chapter 7: Inspiring Polymer Clay Projects for Advanced Crafters

Let your imagination soar with these advanced polymer clay projects that showcase the true potential of this versatile medium. From lifelike figurines and miniature scenes to wearable art and home décor masterpieces, these projects offer an artistic playground where you can unleash your boundless creativity.

- Polymer Clay Figurines: Capturing Lifelike Details
- Miniature Polymer Clay Scenes: Creating Enchanting Worlds
- Wearable Polymer Clay Art: Express Yourself Through Fashion

Congratulations on embarking on this polymer clay adventure! Armed with the techniques, projects, and inspiration provided in this comprehensive guide, you possess the knowledge and skills to create stunning polymer clay crafts. Remember, the journey is as important as the destination. Embrace the learning process, experiment with different techniques, and let your creativity guide you. The world of polymer clay awaits your artistic touch. So, gather your materials, unleash your imagination, and happy crafting!




POLYMER CLAY CRAFTS: Beginners Guide to Polymer Clay Crafts with Basic Techniques & Several Step by Step Projects




Language : English
File size : 48588 KB
Text-to-Speech : Enabled
Screen Reader : Supported
Enhanced typesetting : Enabled
Print length : 153 pages
Lending : Enabled





The Comprehensive Step-by-Step Guide to Jewelry Making: Unleash Your Creativity

Jewelry making is a rewarding and creative hobby that allows you to express your personal style and create unique pieces. Whether...



Unveiling the Rich Theatrical Tapestry of Russia: A Journey Through Its Past

Origins and Early Development The genesis of Russian theater can be traced back to the 10th century, with the emergence of "skomorokhs,"...